

Instruction Manual for Binding


1) keep the button and switch on the N-8C power. Picture 1 and 2 $\,$






2) put the binding plug into the BAND jack and connect the receiver power. Picture 3 and 4





4) Then the ATN1 is off. and ANT2 turn on means binding successful. Picture 6



5) take off the binding plug all is OK now, Since first switch on the transmitter then connect the receiver power, the binding will automatic.